

Agenda Item No. (8)

To:	Finance-Auditing Committee/Committee of the Whole						
	Meeting of February 22, 2024						

From: Joseph M. Wire, Auditor-Controller Denis J. Mulligan, General Manager

Subject: MONTHLY REVIEW OF GOLDEN GATE BRIDGE TRAFFIC/TOLLS AND BUS AND FERRY TRANSIT PATRONAGE/FARES (FOR SEVEN MONTHS ENDING JANUARY 2024)

Recommendation

There is no recommendation associated with this item.

<u>Summary</u>

The report provides the Bridge traffic/tolls and transit patronage/fares for seven months ending January 31, 2024, for the Committee's information. The schedule compares categories of Bridge traffic, tolls, transit, patronage, and fares for the period of January 31, 2024.

	January 2024							
Categories of Traffic	No. of South Bound Crossings	Percentage of Traffic						
2 axle vehicles	1,220,756	95.4%						
3+ axle vehicles	6,338	0.5%						
Discount – Carpools	44,063	3.4%						
Non-revenue	8,992	0.7%						
Total Traffic	1,280,149	100.0%						

(1) Discount - Other Includes GGB Persons With Disabilities program (PWD), Marin and Sonoma Airporter buses.

Note: Beginning July 2021, historical data reflects the counts and categorization as previously reported.

Fiscal Impact

There is no fiscal impact as this report is informational.

Attachments

THIS PAGE INTENTIONALLY LEFT BLANK

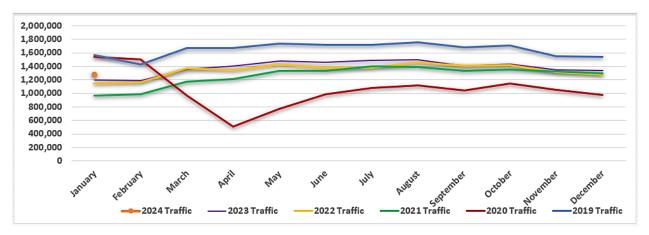
GOLDEN GATE BRIDGE, HIGHWAY & TRANSPORTATION DISTRICT

	_	Actual FY22/23	Adj. Budget FY23/24	Actual FY23/24	FY22/23 Actl FY23/24 Actl	FY23/24 Actl FY23/24 Bdgt	_		Actual FY22/23	1	Adj. Budget FY23/24		Actual FY23/24	FY22/23 Actl FY23/24 Actl	FY23/24 Act FY23/24 Bdg
	TRAFFIC SO	UTHBOUNI	D				TOLL RE	VEN	UE						
	July	1,379,116	1,462,225	1,486,936	8%	2%	July	\$	12,051,411	\$	12,798,543	\$	13,915,317	15%	9%
	August	1,456,006	1,466,926	1,497,507	3%	2%	August	\$	12,765,299	\$	12,837,277		13,761,836	8%	7%
	September	1,409,294	1,419,864	1,407,496	0%	-1%	September	\$	12,815,323	\$	12,449,489		12,960,142	1%	4%
	October	1,419,700	1,430,348	1,434,537	1%	0%	October	\$	12,238,069	\$	12,535,876		13,712,363	12%	9%
	November	1,319,036	1,328,929	1,346,604	2%	1%	November	\$	12,150,046	\$	11,700,197	\$	12,370,606	2%	6%
	December	1,274,482	1,299,041	1,333,723	5%	3%	December	\$	11,353,053	\$	11,453,923	\$	12,164,171	7%	6%
	January	1,195,666	1,204,633	1,280,149	7%	6%	January	\$	11,276,473	\$	10,676,021	\$	11,975,893	6%	12%
	TOTAL	9,453,300	9,611,966	9,786,952	3.5%	1.8%	TOTAL	\$	84,649,674	\$	84,451,326	\$	90,860,328	7.3%	7.6%
	RIDERSHIP FARE REVENUE														
	July	109,093	114,260	120,493	10%	5%	July	\$	606,324	\$	635,478	\$	713,894	18%	12%
	August	121,184	123,343	135,400	12%	10%	August	\$	681,813		685,993		720,714	6%	5%
	September	115,109	115,057	121,044	5%	5%	September		632,140		639,911		605,606	-4%	-5%
	October	115,324	118,581	128,021	11%	8%	October	\$	635,300		659,511		736,581	16%	12%
	November	102,624	105,118	106,401	4%	1%	November	\$	535,815		584,633		556,069	4%	-5%
	December	91,699	98,295	101,984	11%	4%	December	\$	423,715		546,686		645,068	52%	18%
	January	97,628	108,046	113,382	16%	5%	January	\$	308,069		600,918		595,284	93%	-1%
Ξ															
	TOTAL	752,661	782,700	826,725	9.8%	5.6%	TOTAL	\$	3,823,176	\$	4,353,130	\$	4,573,216	19.6%	5.1%
	RIDERSHIP						FARE RE	VEN	UE						
•	July	121,856	128,251	162,860	34%	27%	July	\$	1,217,231	\$	1,227,362		1,591,953	31%	30%
	August	123,908	130,411	156,925	27%	20%	August	\$	1,148,306	\$	1,248,030		1,494,473	30%	20%
	September	108,920	113,588	122,889	13%	8%	September	\$	1,021,315		1,087,035	\$	1,063,702	4%	-2%
	October	97,834	102,968	116,477	19%	13%	October	\$	866,526	\$	985,407		1,120,864	29%	14%
	November	76,211	80,211	93,507	23%	17%	November	\$	683,265		767,615		833,348	22%	9%
	December	59,954	62,352	79,526	33%	28%	December	\$	476,638		596,710		871,345	83%	46%
ш	January	56,560	58,822	83,547	48%	42%	January	\$	386,702	\$	562,930	\$	707,016	83%	26%
	TOTAL	645,243	676,603	815,731	26.4%	20.6%	TOTAL	\$	5,799,983	\$	6,475,089	\$	7,682,701	32.5%	18.7%

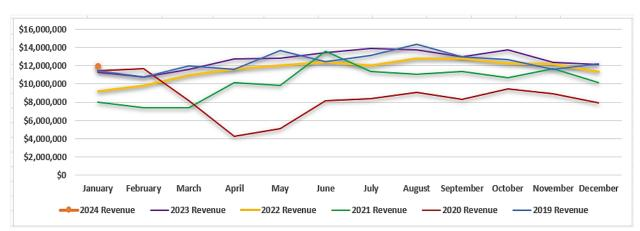
THIS PAGE INTENTIONALLY LEFT BLANK

Bridge:

Traffic

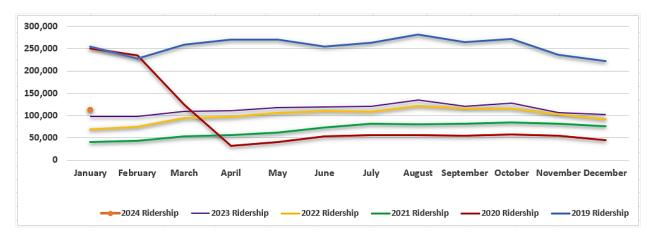


Revenue



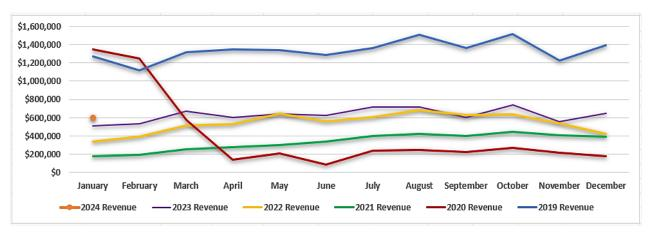
Bus:

Ridership



<u>Bus:</u>

Revenue



Ferry:

Ridership

